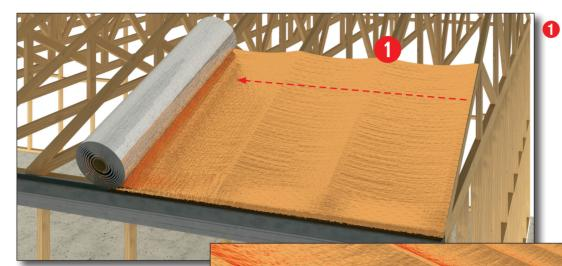
Bradford[™] @ polyair performa[™] **XHD**

PITCHED RESIDENTIAL TILED ROOF – UNDER BATTENS




Start by rolling Polyair out across the roof trusses or rafters parallel to the facia. Ensure a 20mm - 40mm sag is created between each truss or rafter and use tape or staples to hold Polyair in place until roof battens are fixed.

Ensure there is a 25mm overhang into the gutter. Use a safety knife to cut the required length and use tape or staples to hold Polyair in place until roof tiles are fixed.

25mm overhang into gutter

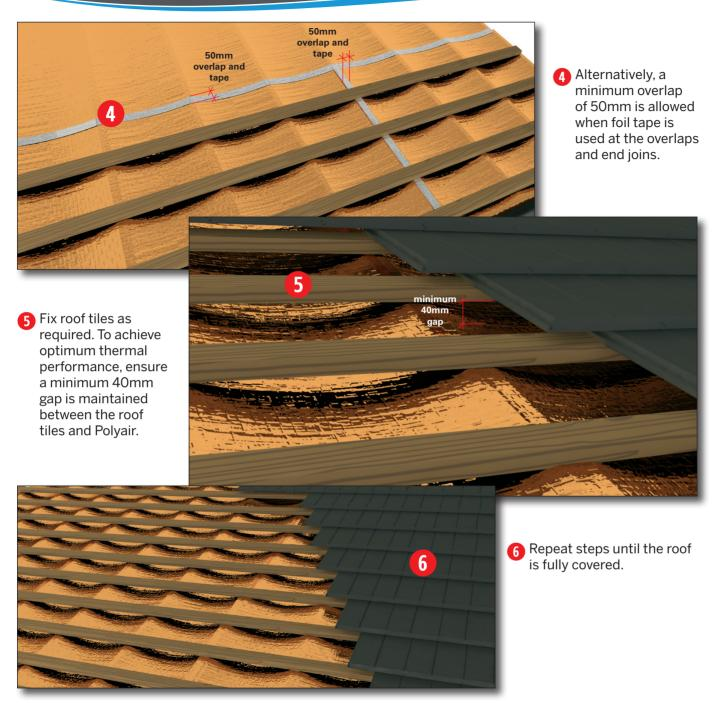
2



3 Overlap each row of Polyair by 150mm and ensure end joins are overlapped across two trusses or rafters. When reaching the top of the roof ensure Polyair is installed a minimum 150mm over the ridge line. See drawing 4 for taping options. Fix battens over the Polyair in sections as you go.



Pitched Residential Tiled Roof – Under Battens



Installation Guidance: The install illustrations are a general guide only, for project specific advice contact the Bradford technical services team on 1300 850 305. Installation of Polyair should be in accordance with AS/NZS 4200.2 as a minimum. Refer to Polyair Technical Datasheets at reflectiveinsulation.com.au for handling, safety and product performance information.

Ventilation & Condensation: Roof space ventilation is recommended for use in conjunction with Polyair to improve summer heat flow performance and assist in the management of condensation in winter. Further information on condensation management can be found on the Bradford website and in cold climates the Enviroseal range of vapour permeable products should be considered to further reduce condensation risk. Information on ventilation can be found at edmonds.com.au



CSR Bradford Locked Bag 1345 North Ryde BC NSW 1670 csrbradford.com.au For further information call **1300 850 305** or visit **reflectiveinsulation.com.au**

CSR Bradford is a business division of CSR Building Products Limited ABN 55 008 631 356

The contents of this brochure are copyright protected and may not be reproduced in any form without prior written consent of CSR Bradford. Recommendations and advice regarding the use of the products described in this brochure are to be taken as a guide only, and are given without liability on the part of the company or its employees. We reserve the right to change product specifications without prior notification, please refer to the CSR Bradford website for the latest revision of

this document. The purchaser should independently determine the suitability of the product for the intended use and application.

CSR